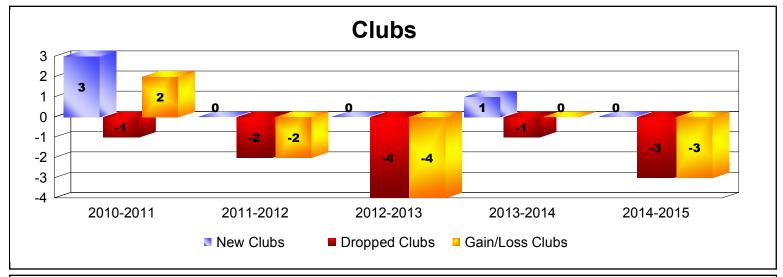
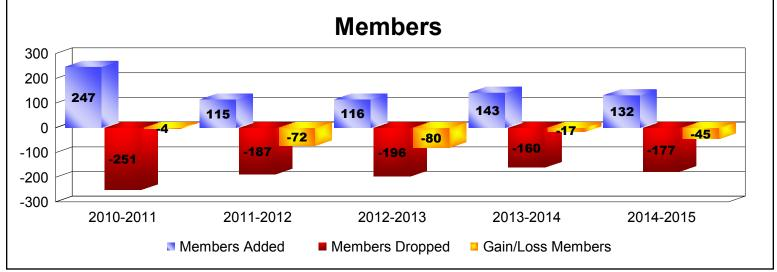
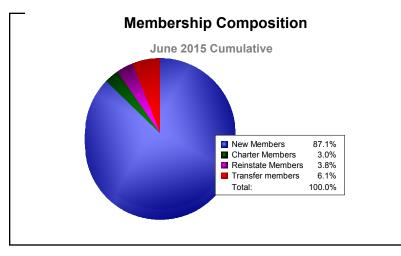
District 3 O

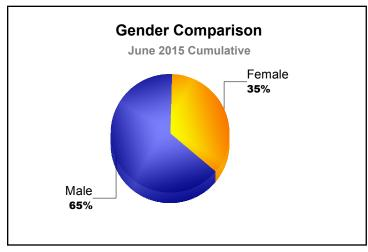
As of June 2015 Cumulative

Year	New Clubs	Dropped Clubs	Gain/ Loss Clubs	New Members	Charter Members	Reinstate Members	Transfer Members	Total Member Added	Total Members Dropped	Gain/ Loss Members
2010-2011	3	-1	2	122	92	16	17	247	-251	-4
2011-2012	0	-2	-2	107	0	3	5	115	-187	-72
2012-2013	0	-4	-4	88	1	19	8	116	-196	-80
2013-2014	1	-1	0	101	20	13	9	143	-160	-17
2014-2015	0	-3	-3	115	4	5	8	132	-177	-45
Average	1	-2	-1	107	23	11	9	151	-194	-44









MBR0065 Page 1 of 1 7/23/2015 9:11:42AM